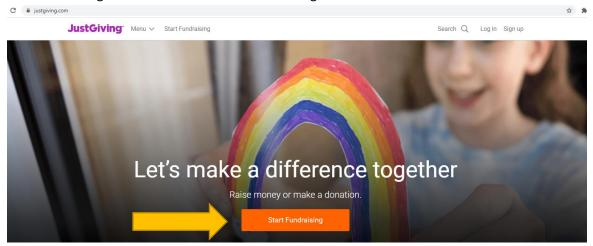
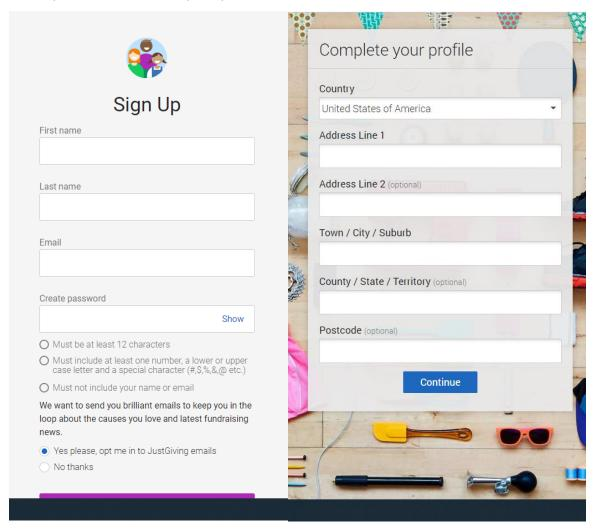
Kootenai Health Foundation 3rd Party Fundraiser Online Page Set Up

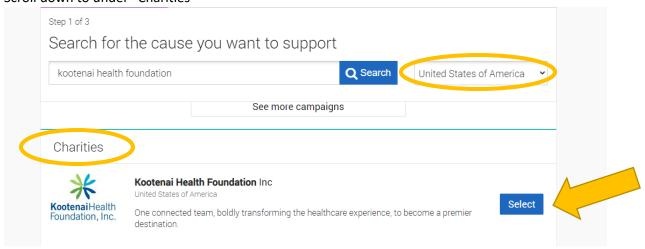
1. Go to JustGiving.com and click on "Start Fundraising"



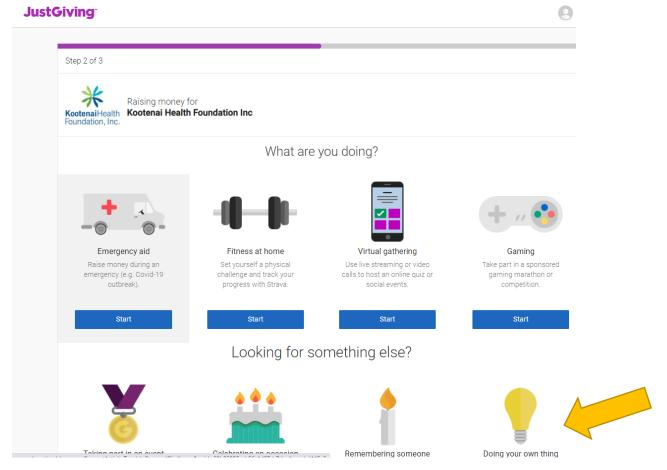
2. Create your account and Complete your Profile



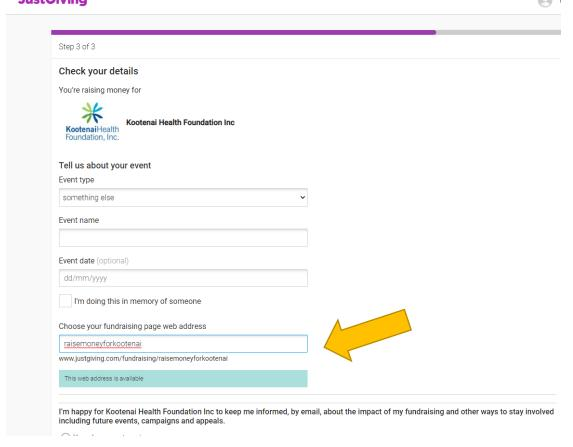
3. Search: Kootenai Health Foundation (United States of America) Scroll down to under "Charities"



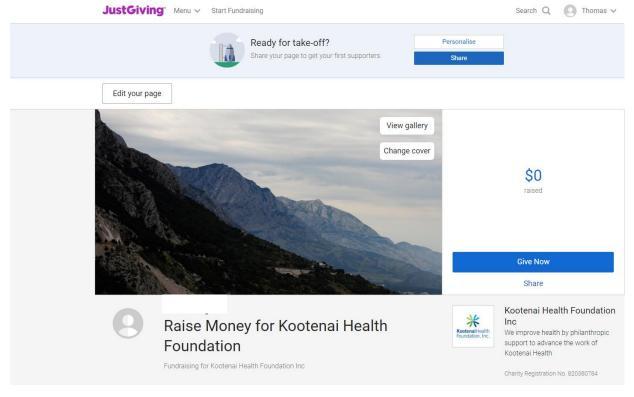
4. Choose what type of Fundraiser you are doing- you can choose the light bulb which is "Do your own thing".

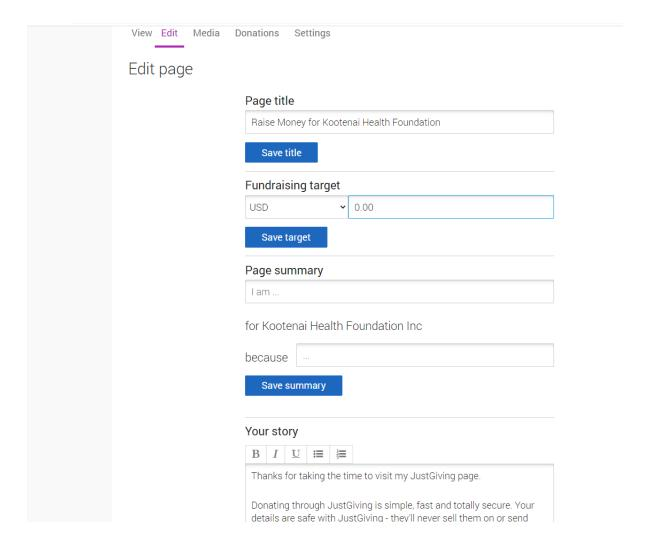


5. Add details for your fundraiser and name your fundraising page- You can create your own name **JustGiving**



6. It will then create your page. Click Edit your Page You can personalize the page and add photos, fundraising target, summary, story and post updates





7. Share your page with friends & family on social media or through email and text messaging.



- 8. Send an email to foundation@kh.org with a link to your page.
- 9. If you have someone that wants to donate with cash or checks they can send to: Kootenai Health Foundation, 2003 Kootenai Health Way, Coeur d'Alene, ID 83814 and indicate the fundraiser title.



If you need help with setting your page Just Giving has a help button on the lower right corner of the screen.